

AMBIRAD

Vision

Radiant Tube Heating Systems







Vision



Radiant Tube Heating Systems

Renowned for its pioneering track record, AmbiRad, Europes leading supplier of radiant tube heating systems, has yet again raised the industry standard in terms of innovation and technical performance.

* Applicable to certain models only

The range of high efficiency Vision radiant tube heaters delivers exceptional performance in terms of efficiency and the potential to reduce energy costs.

VSX models 20% more effective than standard radiant tube heaters, with payback of 6 months achievable when redeeming ECA allowances.

Model Range

There are three vision ranges:

- The high efficiency VSX range, with recuperative heat exchanger, which is available as a 'U' tube model
- > The VS range, complete with stainless steel reflectors and endcaps, is available in 'U' tube, single linear and double linear models and can be mounted in linear or U tube herringbone configurations
- > The VSA range, complete with aluminised reflectors and endcaps, which is available in 'U' tube, single linear and double linear models and can be mounted in linear or 'U' tube herringbone configurations

Features & Benefits


Features:

New advanced burner technology

- > Choice of burner ratings from 15 to 50kW
- NO_x emissions as low as 52ppm or certain models - 40% lower than standard radiant heater
- Combustion occurs entirely within the firing tube. Not only does this reduce the size and weight of the traditional burner control housing but it also helps to reduce noise levels (as quiet as 47 dB(A) 3m field)
- New slim-line burner head provides a long evenly distributed flame that dramatically improves temperature distribution along the entire length of the heater, delivering a more even floor coverage
- The inclusion of a recuperative heat exchanger on VSX models (patent P308150GB), mounted adjacent to the burner housing, significantly increases thermal efficiencies up to 91% and enhances radiant efficiency above
- Δll units CE approved

Benefits: Easy to install and maintain

- On forced gas burner models all electrical wiring is contained at one end of the product, which is particularly time saving when installing single linear (VSLE) heater models
- All units require straightforward annual maintenance



Optimum economy and fuel savings

- The elimination of both distribution and standby losses coupled with high operational efficiencies at the point of use enable fuel savings of up to 65% compared with conventional heating systems
- Excellent radiant performance. More of the available heat generated is distributed to floor level thereby improving efficiency and reducing energy consumption
- High efficiency VSX20 VSX50 are included on the Government's Energy Technology List and may be eligible for Enhanced Capital Allowances (ECA)

Additional control at the touch of a button

All models are compatible with AmbiRad SmartCom control systems. SmartCom units incorporate a host of features such as self learning optimised start-up to ensure increased comfort and energy savings.





SmartCom³ control panel

Radiant black bulb sensor

(Please refer to separate leaflet 'SmartCom Energy Management Control' for full details)



Herringbone Configuration

Herringbone systems are specifically designed to suit individual building requirements; they can incorporate up to ten 'U' tube or linear heaters on one exhaust manifold. The exhaust manifold may be terminated through the roof or wall

The particular benefits of herringbone systems are:

- > Optimised energy efficiencies
- All units share a common internal flue thereby raising efficiency within the building

- Uniform heat distribution within the space being heated
- Improved aesthetics and minimal risk of water ingress - only one penetration of the building is required to enable the products of combustion to be expelled
- > Universal application they are ideal for both new build and older premises (in particular where penetration of an asbestos roof is an issue)

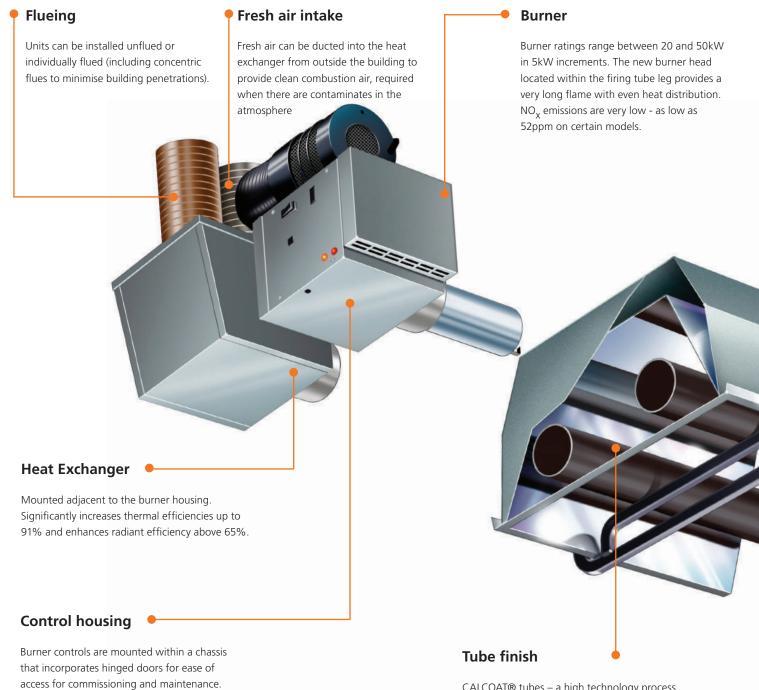




Radiant tube heating system

Specification

VSX model



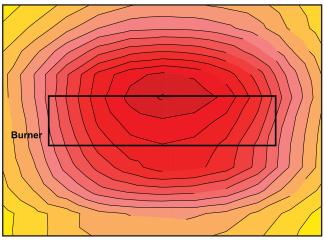
CALCOAT® tubes – a high technology process that applies a tough, dense, highly emissive surface both inside and out that eliminates the need for painting. As a result CALCOAT® ensures a long lasting surface that will not rust or flake, protects welds and maintains the highest of emissivity factors throughout the entire life of the heater.



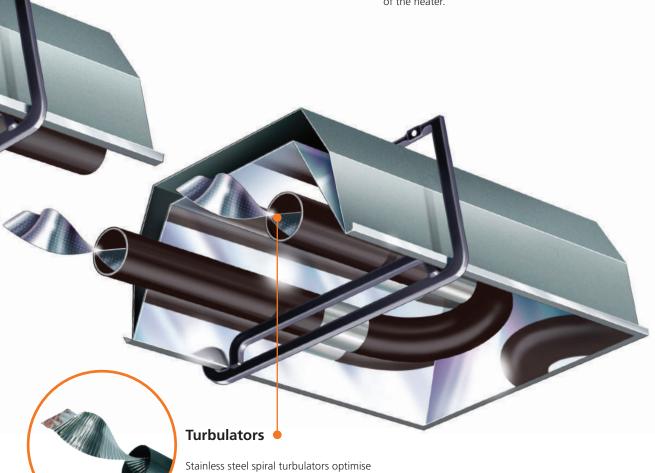


Burner

Vision (VSX)



Vision improves temperature distribution along the entire length of the heater.



tube temperatures by 'scrubbing' the flue gases against the tube surface, maximising heat transfer and increasing radiant efficiency.



Radiant Heating

Working in the same way as the sun, radiant heat warms all solid objects and surfaces in its path through electromagnetic waves. Being mounted overhead, AmbiRad radiant heaters produce infrared heat that is directed downwards to low level by a reflector.

Infrared energy passes inertly through the air, dissipating as heat upon contact with people and surfaces thus creating a comfortable, all-round radiant warmth at lower air temperature. This reduces wasteful heating of empty space and makes substantial energy savings over conventional boiler and air systems.

Universal Application

Radiant heating has traditionally been predominant in industrial and commercial buildings, especially where there are large, high bay areas or where there are a high number of air changes within the environment.

Vision has been developed with these markets in mind and with a view to making radiant heating truly competitive within new smaller industrial and commercial buildings.

Its application is universal including environments with high air change, frequently opened doors, or where there is a need for zonal heating in very large premises.

The highly efficient performance of Vision provides greatly reduced running costs and improved capital payback, setting new industry standards.

Vision Applications

- > Aircraft hangars
- > Automotive workshops and showrooms
- > Factories
- > Retail outlets
- > Sports arenas and halls
- > Warehouses
- > Workshops

Enhanced Capital Allowances

The Government's Enhanced Capital Allowance scheme actively encourages industry and commerce to reduce energy consumption by promoting the use of energy efficient equipment. With radiant efficiencies of above 65% and thermal efficiencies of up to 91% (reducing fossil fuel consumption) a significant number of Vision models are included on the list.



This symbol verifies that the product has been independently assessed and qualifies for the ECA scheme, an upfront tax relief enabling businesses that invest in energy-saving equipment to claim 100% first-year capital allowances against their taxable profits.





Technical Data - All Models	
Gas supply	Connection 1/2 BSP internal thread
Electrical supply	230 volt 1 phase 50Hz
Current rating	1.0 amp max (inductive)
External fuse rating	3 amp external
Ignition	Electronic programme start up with spark ignition
Exhaust flue - twin wall diameter	127 mm (5")

Vision U Tube Models (induced burner) VSUT & VSAUT

Note: All technical details shown relate to VSUT & VSAUT models except for clearance distances as indicated. VS30UT & VSA30UT not available on LPG (Propane)

Technical Data											
Model		VS15UT4	VS15UT	VS20UT	VS25UT	VS30UT	VS35UT	VS40UT	VS45UT	VS50UT	
Nominal gross heat input	kW	15.8	15.0	19.5	23.5	29.5	36.0	40.0	44.0	48.0	
Nominal gas rate per burner	m³/h	1.5	1.4	1.9	2.3	2.8	3.4	3.8	4.2	4.6	
Dimensional & weight data											
Length	mm	2219	3417	4142	5066	6029	5709	5709	7471	7471	
Overall height	mm	235	168	168	168	168	235	235	235	235	
Overall width	mm	675	500	500	500	500	675	675	675	675	
Total installed weight	kg	41	43	43	60	70	92	92	121	121	
Recommended mounting height range		For mounting heights above or below those specified contact AmbiRad design office									
Horizontal	m	4 to 5	4 to 5	4.5 to 7	5 to 8	5.5 to 9	6 to 10	6.5 to 11	7 to 12	7.5 to 13	
Inclined / wall mounted	m	3.5 to 4.5	3.5 to 4.5	3.5 to 5	4 to 5	4 to 6	4.5 to 6.5	5 to 7	5.5 to 8	6 to 9	
Minimum Clearance Distances To	Comb	ustible Surfa	ices								
Model		VS15UT4	VS15UT	VS20UT	VS25UT	VS30UT	VS35UT	VS40UT	VS45UT	VS50UT	
Above reflector VS models with end caps	mm				All	l models 18	0				
Above burner & fan assembly flued	mm				All	l models 50	0				
Beneath tubes	mm		1500 1700						2100	2100	
To the sides	mm		900			1000			1100		
Horizontally from fan outlet unflued	mm		All models 1200								
End of the heater to the wall	mm				All	l models 50	0				

Vision Recuperative Heat Exchange U Tube Models (forced burner) VSX

Technical Data											
Model		VSX20 UT2M	VSX25 UT2M	VSX30 UT2M	VSX30 UT3M	VSX35 UT3M	VSX40 UT3M	VSX45 UT3M	VSX45 UT4M	VSX50 UT4M	
Nominal gross heat input	kW	20.0	25.0	30.0	30.0	36.0	40.0	44.0	44.0	49.5	
Nominal gas rate per burner	m³/h	1.9	2.4	2.9	2.9	3.4	3.8	4.2	4.2	4.7	
Dimensional & weight data											
Length	mm		4047			59	27		76	92	
Overall height	mm				А	ll models 45	50				
Overall width	mm	All models 746									
Total installed weight	kg	114 158							205		
Recommended mounting height ran	ge	For m	ounting he	eights abo	ve or belo	w those sp	ecified co	ntact Amb	iRad desig	n office	
Horizontal	m	4.5 to 7	5 to 8	5.5 to 9	5.5 to 9	6 to 10	6.5 to 11	7 to 12	7 to 12	7.5 to 13	
Inclined / wall mounted	m	3.5 to 5	4 to 5	4 to 6	4 to 6	4.5 to 6.5	5 to 7	5.5 to 8	5.5 to 8	6 to 9	
MINIMUM CLEARANCE DISTANCES	го сог	MBUSTIBLE	SURFACE	S							
Above reflector	mm				А	ll models 10	00				
Above burner & heat exchanger assembly	mm	All models 500									
Beneath tubes	mm	2300 2500									
To the sides	mm	All models 1300									
Horizontally from heat exchanger outlet unflued	mm		All models 1200								
End of the heater to the wall	mm				А	ll models 70	00				

Note: All technical details shown relate to VSLF & VSALF models except for clearance distances as indicated. VS30LF not available on LPG (Propane)

Technical Data										
Model		VS15LF	VS20LF	VS25LF	VS30LF	VS35LF	VS40LF	VS45LF	VS50LF	
Nominal gross heat input	kW	13.8	19.5	23.5	29.5	36.5	40.0	45.0	50.0	
Nominal gas rate per burner	m³/h	1.3	1.9	2.3	2.8	3.5	3.8	4.3	4.8	
Dimensional & weight data										
Standard length option Nominal metres		6	7	8	10.5	10.5	13.5	13.5	13.5	
Total installed standard length weight option	kg	43	49	53	72	103	126	126	126	
Extended length option Nominal metres		8	10.5	10.5	12.5	13.5	16	16	16	
Total installed extended length weight option	kg	53	72	72	84	126	147	147	147	
Overall height	mm	174 235								
Overall Width	mm	304 470								
Recommended mounting height range For	mou	ınting hei	ghts abov	e or belov	v those sp	ecified cor	ntact Amb	iRad desig	n office	
Horizontal	m	4 to 5	5 to 7	5 to 7	5 to 9	5 to 11	5 to 11	6 to 12	7 to 13	
Inclined / wall mounted	m	3.5 to 4.5	4 to 5	4 to 5	4 to 6	4 to 7	4 to 7	5 to 8	6 to 9	
Minimum Clearance Distance To Combustib	le Su	rfaces								
Above reflector VSLF models with end caps	mm	All models 150								
Above reflector VSLF models no end caps	mm	All models 280								
Above burner	mm				All mod	lels 500				
Beneath tubes	mm	15	00	17	00		21	00		
To the sides	mm	All models 750								
Horizontally from heater outlet unflued	mm				All mode	els 1200				
End of the heater to the wall	mm				All mod	lels 500				

Vision Linear Tube Models (induced burner) VSLI & VSALI

Note: For all dimensional, weight and clearance details please refer to Vision Linear forced burner section detailed above. VS30LI & VSA30LI not available on LPG (Propane)

Technical Data									
Model		VS15LI	VS20LI	VS25LI	VS30LI	VS35LI	VS40LI	VS45LI	VS50LI
Nominal gross heat input	kW	15.0	19.5	23.5	29.5	36.0	40.0	44.0	50.0
Nominal gas rate per burner	m³/h	1.4	1.9	2.3	2.8	3.4	3.8	4.2	4.8

Vision Standard Double Linear Models (induced burner) VSDL & VSADL

Note: For clearance details please refer to Vision Linear forced burner section detailed above. VS30DL & VS30ADL not available on LPG (Propane)

Technical Data										
Model	VS15DL	VS20DL	VS25DL	VS30DL	VS35DL	VS40DL	VS45DL	VS50DL		
Total nominal gross heat input both burners kW	30.0	39.0	47.0	59.0	72.0	80.0	88.0	100.0		
Total nominal gas rate both burners m³/h	2.8	3.8	4.6	5.6	6.8	7.6	8.4	9.6		
Dimensional & weight data										
Standard length option Nominal metres	12	14	16	21	21	27	27	27		
Total installed standard length weight option kg	86	98	106	144	206	252	252	252		
Extended length option Nominal metres	16	21	21	25	27	32	32	32		
Total installed extended length weight option kg	106	144	144	168	252	294	294	294		

NORTEK GLOBAL HVAC (UK) LTD

Fens Pool Avenue Brierley Hill West Midlands DY5 1QA United Kingdom

Tel: **01384 489 700** Fax: **01384 489 707**

Document reference number: GB/AMB/VS/001/0416

ambiradsales@nortek.com www.ambirad.co.uk



Registered in England No. 01390934. Registered office: 10 Norwich Street, London, EC4A 1BD.